# **SKN 71**

4000
9
4

### **Rectifier Diode**

SKN	71
-----	----

**SKR 71** 

#### Features

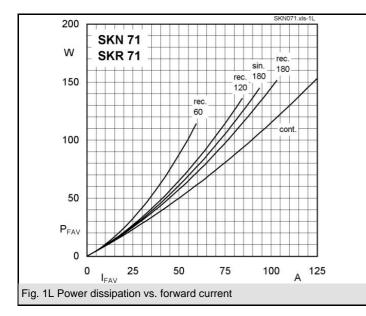
- Reverse voltages up to 1600 V
- Hermetic metal case with glass
  insulator
- Threaded stud ISO M8 and also
   1/4-28 UNF
- SKN: anode to stud, SKR: cathode to stud

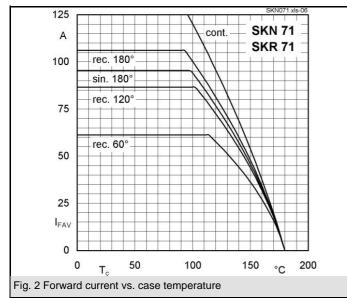
#### **Typical Applications\***

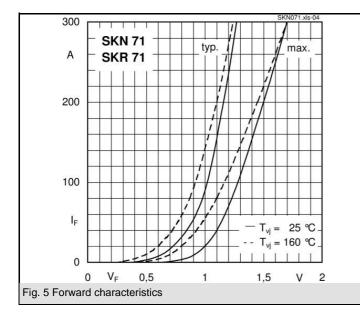
- All-purpose mean power rectifier diodes
- Cooling via heatsinks
- Non-controllable and half-controllable rectifiers
- Free-wheeling diodes
- Recommended snubber network: RC: 0,1  $\mu$ F, 100  $\Omega$  (P <sub>R</sub> = 2 W), R <sub>P</sub> = 80 k $\Omega$  (P<sub>R</sub> = 6 W)

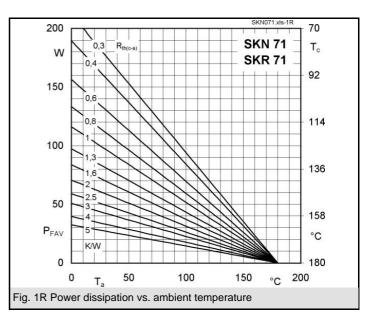
V <sub>RSM</sub>	V <sub>RRM</sub>	I <sub>FRMS</sub> = 150 A (maximum value for continuous operation)		
V	V	I <sub>FAV</sub> = 70 A (sin. 180; T <sub>c</sub> = 125 °C)		
400	400	SKN 71/04	SKR 71/04	
800	800	SKN 71/08	SKR 71/08	
1200	1200	SKN 71/12	SKR 71/12	
1400	1400	SKN 71/14	SKR 71/14	
1600	1600	SKN 71/16	SKR 71/16	

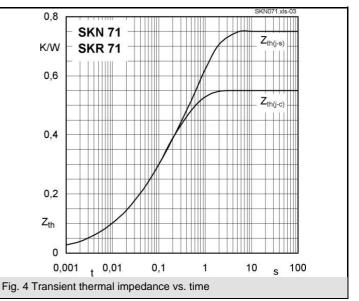
Symbol	Conditions	Values	Units
IFAV	sin. 180; T <sub>c</sub> = 100 °C	95	А
I <sub>D</sub>	K 1,1; T <sub>a</sub> = 45 °C; B2 / B6	112 / 159	A
	K 1,1F; T <sub>a</sub> = 35 °C; B2 / B6	174 / 246	А
I <sub>FSM</sub>	T <sub>vi</sub> = 25 °C; 10 ms	1150	A
	T <sub>vi</sub> = 180 °C; 10 ms	1000	А
i²t	T <sub>vj</sub> = 25 °C; 8,3 10 ms	6600	A²s
	T <sub>vj</sub> = 180 °C; 8,3 10 ms	5000	A²s
V <sub>F</sub>	T <sub>vi</sub> = 25 °C; I <sub>F</sub> = 200 A	max. 1,5	V
V <sub>(TO)</sub>	T <sub>vi</sub> = 180 °C	max. 0,85	V
r <sub>T</sub>	$T_{vi} = 180 \ ^{\circ}C$	max. 3	mΩ
I <sub>RD</sub>	$T_{vj} = 180 \text{ °C}; V_{RD} = V_{RRM}$	max. 10	mA
Q <sub>rr</sub>	T <sub>vj</sub> = 160 °C; - di <sub>F</sub> /dt = 10 A/µs	70	μC
R <sub>th(j-c)</sub>		0,55	K/W
R <sub>th(c-s)</sub>		0,2	K/W
T <sub>vj</sub>		- 40 + 180	°C
T <sub>stg</sub>		- 55 + 180	°C
V <sub>isol</sub>		-	٧~
M <sub>s</sub>	to heatsink	4	Nm
a		5 * 9,81	m/s²
m	approx.	18	g
Case		E 11	

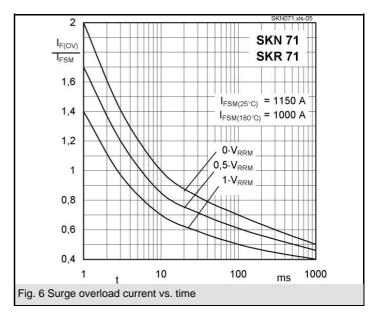




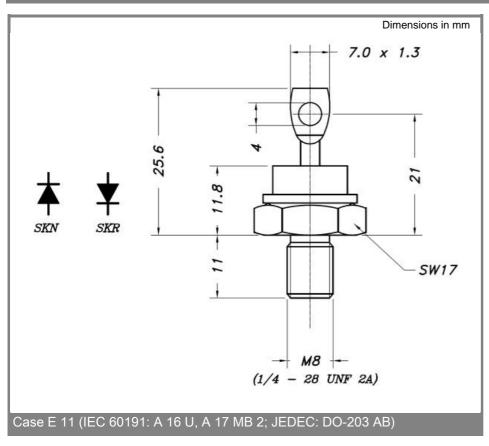








## **SKN 71**



\* The specifications of our components may not be considered as an assurance of component characteristics. Components have to be tested for the respective application. Adjustments may be necessary. The use of SEMIKRON products in life support appliances and systems is subject to prior specification and written approval by SEMIKRON. We therefore strongly recommend prior consultation of our personal.